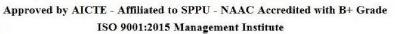
Sadhu Vaswani Institute of Management Studies for Girls





D.T.E. Institute Code: MB6614

STAKEHOLDERS' FEEDBACK ANALYSIS REPORT AY 2020-21

INDEX

Sr. No	Particulars	Page No
A	Analysis of Feedback on the Academic Performance	
1	Analysis of Students' Feedback – ODD Semesters	
	a) Analysis – MBA I - Sem I – Students' Feedback on Effectiveness of Faculty	2
	b) Analysis – MBA I - Sem I – Students' Feedback on Curriculum	3
	c) Analysis – MBA II - Sem III – Students' Feedback on Effectiveness of Faculty	3
	d) Analysis – MBA II - Sem III – Students' Feedback on Curriculum	6
2	Analysis of Students' Feedback – EVEN Semesters	
	a) Analysis – MBA I - Sem II – Students' Feedback on Effectiveness of Faculty	7
	b) Analysis – MBA I - Sem II – Students' Feedback on Curriculum	9
	c) Analysis – MBA II - Sem IV – Students' Feedback on Effectiveness of Faculty	10
	d) Analysis – MBA II - Sem IV – Students' Feedback on Curriculum	12
3	Analysis of Teachers' Feedback	
	a) Analysis – ODD Semester – Teachers' Feedback on Curriculum	13
	b) Analysis – EVEN Semester – Teachers' Feedback on Curriculum	14
4	Analysis of Alumni Feedback	16
5	Analysis of Employers' Feedback	17
6	Analysis of Parents' Feedback	18
В	Analysis of Feedback on Ambience of the Institution	
1	Analysis of Feedback on Infrastructure and Support System	19
2	Analysis of Feedback on Value Education (Sanctuary)	21

Analysis of Students' Feedback – ODD Semesters 1a) Analysis – MBA I - Sem I – Students' Feedback on Effectiveness of Faculty

Total students enrolled: 66

Feedback collected from Students: 58

The percentages given below represent totals of Excellent and very Good (5 & 4 ratings) only.

Sr	Parameters				S	ubject	t Code	s – Ra	tings	in Pe	rcenta	ges (%)		
No		101	102	103	104	105	106	107	107	109	111	113	115	115	116
1	Faculty has well planned sessions	93	87	79	83	91	91	91	87	93	91	90	90	87	93
2	Faculty is a good motivator	90	81	86	86	90	91	90	90	86	90	90	90	91	90
3	Modern teachingaids, power point presentations, Web- resources etc. are used by the faculty	90	81	79	83	87	90	87	84	90	87	90	86	90	91
4	Is patientin handling questions	91	90	86	86	87	91	91	87	90	90	91	87	91	91
5	Adjusts pace ofclass to the students' level of understanding	90	90	83	83	87	90	91	83	87	87	87	87	90	91
6	Faculty effectively directs and Stimulates discussion	91	83	86	86	91	91	91	87	87	90	91	90	91	91
7	Faculty keeps a good balance between theory and application	87	84	79	83	90	90	90	84	87	87	87	87	90	90
8	Faculty shows availability beyond normal classes	91	84	86	87	87	93	91	87	84	86	83	86	93	93
9	Faculty shareslatest information related to the course	86	84	87	86	90	87	87	81	87	91	87	90	90	91
10	Sensible assignments aregiven by the faculty	93	90	83	81	90	93	93	86	91	90	90	90	91	93
11	Faculty is regular and punctual in Class	93	93	91	91	91	93	93	86	91	90	90	90	91	93
12	Faculty has agood Class control	91	84	90	90	91	91	93	90	93	91	91	91	90	91
13	Faculty completes Curriculum on time	93	90	81	84	87	93	87	84	93	91	93	91	91	93
14.	Faculty focuses on Course & Program Outcomes	91	91	87	87	91	93	93	91	93	91	93	93	93	93

Analysis:

Students' feedback and ratings for the faculty members showed that they were very satisfied with them. Faculty members were rated above 75% on almost all the parameters.

Analysis of Students' Feedback – ODD Semesters 1b) Analysis – MBA I - Sem I – Students' Feedback on Curriculum

Feedback has been taken of following courses offered in Semester I

Managerial Accounting-GC-101	Management Fundamentals-UL-107
Organizational Behaviour-GC-102	MS Excel-UL-116
Economic Analysis for Business Decisions-GC-103	Legal Aspects of Business-UL-111
Business Research Methods-GC-104	Entrepreneurship Development-UL-109
Basics of Marketing-GC-105	Verbal Communication Lab-IL-113
Digital Business-GC-106	Selling & Negotiation Skills Lab-IL-115

Number of students enrolled: 66 Feedback collected from Students: 56

The percentages given below are totals of strongly agree and agree and strongly disagree and disagree (5 & 4 ratings are for strongly agree and agree respectively and 1 &2 ratings are for strongly disagree and disagree). (Neither agree nor disagree figures are divided into strongly agree and strongly disagree)

Sr No	Statement	Strongly agree / Agree	Strongly disagree / Disagree
1	Adequately covers contemporary topics/ global	94	6
	issues/emerging global and national trends		
2	Prepares you for the job market	92	8
3	Enhanced Knowledge of functional areas of management	95	5
4	Helped in skill building, Decision making,	96	4
	Communication, Team building etc.		
5	Helps in developing application -oriented thinking	95	5
6	Sensitized you to ethical values and Professional values	96	4

Analysis:

Feedback of students showed more than 90% ratings for the mentioned parameters. This indicates that students are satisfied that the curriculum adequately covers the contemporary, global and national trends, enhances functional area knowledge and personal and employability skills.

Analysis of Students' Feedback – ODD Semesters

1c) Analysis – MBA II - Sem III – Students' Feedback on Effectiveness of Faculty

Total Students Enrolled 47

Feedback collected from Students: 40

The percentages given below represent totals of Excellent and very Good (5 & 4 ratings) only. Common Subjects:

Sr.	Parameters	Subject Codes – Ratings in Percentages (%)							
		301	302	307	308	310			
1	Faculty has well planned sessions	68	48	45	73	65			
2	Faculty is a good motivator	70	50	50	70	68			
3	Modern teaching aids, power pointpresentations, webresources, etc. are used by the faculty	70	52	55	68	68			
4	Is patient in handling questions	68	50	48	73	65			
5	Adjusts pace of class to the students' level of understanding	68	48	50	73	68			
6	Faculty effectively directs and stimulates discussion	70	45	48	75	68			
7	Faculty keeps a good balance between theory and application	68	46	48	68	68			
8	Faculty shows availability beyond normal classes	58	46	45	73	65			
9	Faculty shares latest information related to the course	70	50	55	75	63			
10	Sensible assignments are given by the faculty	58	40	45	70	63			
11	Faculty is regular and punctual in class	58	40	45	70	63			
12	Faculty has a good class control	70	48	50	70	65			
13	Faculty completes Curriculum on time	70	46	45	70	65			
14	Faculty focuses on Course and Program Outcomes	68	48	50	68	65			

Finance Specialisation

Total students: 24

Feedback collected from Students: 22

The percentages given below represent totals of Excellent and very Good ratings (5 and 4 ratings) only.

Sr. No.	Parameters	Subject Codes – Ratings in Percentages (%)							
		81	55	81	77	81			
1	Faculty has well planned sessions	81	50	81	81	81			
2	Faculty is a good motivator								
		81	64	81	81	81			
3	Modern teaching aids, power point presentations, webresources, etc. are used by the faculty	86	64	86	81	86			
4	Is patient in handling questions	86	64	81	86	81			
5	Adjusts pace of class to the students' level of understanding	81	55	81	81	81			
6	Faculty effectively directs and stimulates discussion	77	41	81	77	77			
7	Faculty keeps a good balance between theory andapplication	77	59	81	81	77			
8	Faculty shows availability beyond normal classes	86	64	86	86	86			
9	Faculty shares latest information related to the course	91	41	91	91	91			
10	Sensible assignments are given by the faculty	91	41	91	91	91			
11	Faculty is regular and punctual in class	81	55	81	77	81			
12	Faculty has a good class control	86	45	86	86	86			
13	Faculty completes Curriculum on time	81	59	81	81	81			
14	Faculty focuses on Course and Program Outcomes	81	55	81	77	81			

HR Specialisation

Total Students Enrolled =10

Feedback collected from Students: 7

The percentages given below represent totals of Excellent and Very Good ratings (5 and 4 ratings) only.

Sr. No.	Parameters	Subject Codes – Ratings in Percentages (%)							
		304	305	312	318	319			
1	Faculty has well planned sessions	43	71	43	43	71			
2	Faculty is a good motivator	57	85	57	57	85			
3	Modern teaching aids, power pointpresentations, webresources, etc. are used by the faculty	57	71	57	57	71			
4	Is patient in handling questions	71	85	71	71	85			
5	Adjusts pace of class to the students' level of understanding	57	85	57	57	85			
6	Faculty effectively directs and stimulates discussion	85	85	85	85	85			
7	Faculty keeps a good balance between theory andapplication	57	85	57	57	85			
8	Faculty shows availability beyond normal classes	57	71	71	71	71			
9	Faculty shares latest information related to the course	43	71	43	43	71			
10	Sensible assignments are given by the faculty	57	85	57	57	85			
11	Faculty is regular and punctual in class	57	85	57	57	85			
12	Faculty has a good class control	57	85	43	57	85			
13	Faculty completes Curriculum on time		85	43	57	85			
14	Faculty focuses on Course and Program Outcomes	57	71	43	57	71			

Marketing Specialisation

Total Students Enrolled 9

Feedback collected from Students: 9

The percentages given below represent totals of Excellent and Very Good ratings (5 and 4 ratings) only.

Sr. No.	Parameters	Subj	Subject Codes – Ratings in Percentages (%)							
		304	305	313	314	316				
1	Faculty has well planned sessions	67	67	44	56	56				
2	Faculty is a good motivator	67	56	44	67	67				
3	Modern teaching aids, power pointpresentations, webresources, etc. are used by the faculty		56	44	56	56				
4	Is patient in handling questions	67	67	44	78	78				
5	Adjusts pace of class to the students' level of understanding	56	44	44	78	67				
6	Faculty effectively directs and stimulates discussion	67	67	56	56	56				
7	Faculty keeps a good balance between theory andapplication	56	67	67	56	56				
8	Faculty shows availability beyond normal classes	56	67	67	67	78				
9	Faculty shares latest information related to the course	56	56	56	67	67				
10	Sensible assignments are given by the faculty	67	67	44	78	78				
11	Faculty is regular and punctual in class	67	67	44	78	78				
12	Faculty has a good class control		67	78	78	78				
13	Faculty completes Curriculum on time	56	56	44	67	67				
14	Faculty focuses on Course and Program Outcomes	44	44	67	56	67				

Analysis:

Some faculty, primarily Visiting Faculty, have not enjoyed high ratings from students. Students expressed satisfaction on most of the parameters of the other faculty members.

Analysis of Students' Feedback – ODD Semesters 1d) Analysis – MBA II - Sem III – Students' Feedback on Curriculum

Semester-III											
301-GC-Strategic Management	301-GC-Strategic Management										
302-GC-Decision science											
303-GC-Summer Internship Proje	303-GC-Summer Internship Project										
307-GE-UL-International Busines	ss Environment										
308-GE-UL-Project Management											
310-GE-UL-Corporate Governan	ce										
Marketing Specialization	Human Resource Management										
304-MKT-Services	304-FIN- Advance	304-HRM-Strategic Human									
Marketing	Financial Management	Resource Management									
305-MKT- Sales	305-FIN- International	305-HRM-HR Operations									
Distribution & Management	Finance	_									
313-MKT-International	315-FIN-SE-IL- Indirect										
Marketing	Taxation	312-HRM-IL-Talent Management									
314-MKT-Digital	318-FIN-SE-IL-Digital	318-HRM-IL- Performance									
Marketing -II	Banking	Management System									
316-MKT-	321-FIN-SE-IL-	319-HRM-IL-Change									
Marketing Analytics	Insurance Laws &	Management System & New									
	Regulations	Technologies in HRM									

Number of students enrolled: 47

Number of students participated in the feedback: 37

The Curriculum offers the following subjects, and the feedback was taken for the same: The percentages given below are totals of strongly agree and agree and strongly disagree and disagree (5 & 4 strongly agree and agree and 1 &2 strongly disagree and disagree. Neither agree nor disagree figures are equally divided into strongly agree and strongly disagree)

Sr.		Seme	ester III
No.	Statements	Strongly Agree/ <u>Agree(</u> %)	Strongly disagree / Disagree (%)
1	Adequately covered contemporary topics/ global issues/emerging global and national trends	83	17
2	Prepares you for the job market	78	22
3	Enhanced Knowledge of functional areas of management	87	13
4	Helped in skill building and Decision making, Communication, Team building etc.	84	16
5	Helps in developing application- oriented thinking	84	16
6	Sensitized you Professional values to ethicalvalues	89	11

Analysis:

Students rated the curriculum above 75% on all parameters indicating a high level of satisfaction

Analysis of Students' Feedback – EVEN Semesters 2a) Analysis – MBA I - Sem II – Students' Feedback on Effectiveness of Faculty

Generic Core Subjects

Total Students Enrolled: 66 Feedback collected from Students: 64 The percentages given below represent totals of Excellent and Very Good ratings (5 and 4 ratings) only.

Sr.			_	Subject	Codes –	Ratin	gs in Pe	rcentages ((%)	
No.	Parameters	201	202	203	204	207	208	208	211	291
1	Faculty has well Planned sessions	94	94	94	94	92	92	91	88	94
2	Faculty is a good motivator	91	92	92	92	92	94	88	89	90
3	Modern teaching aids, PowerPoint presentations, web resources, etc. are used by the faculty	94	92	94	92	94	92	91	89	94
4	Is patient in handling questions	89	92	91	91	91	91	83	86	91
5	Adjusts pace of class tothe students' level of understanding	92	94	92	94	92	94	88	89	92
6	Faculty effectively directs and stimulates discussion	91	92	91	92	91	91	84	86	91
7	Faculty keeps a good balance between theoryand application	94	92	92	94	94	92	89	89	92
8	Faculty shows Availability beyondnormal classes	94	92	94	92	94	91	88	86	94
9	Faculty shares latest information related to the course	94	94	94	94	92	94	92	92	92
10	Sensible assignments are given by the faculty	91	91	94	91	92	92	86	84	92
11	Faculty is regular and punctuality class	91	91	94	91	92	92	86	84	92
12	Faculty has a good class control	92	91	92	91	91	92	89	91	91
13	Faculty completes Curriculum on time	92	89	92	91	92	92	84	86	91
14	Faculty focuses on Course and Program Outcomes	94	92	94	92	94	92	91	92	92

Finance Specialization

Total Students Enrolled: 36

Feedback collected from Students: 34

Sr No	Parameters	Subject Codes – Ratings Percentages (%)					
		205	206	219	223		
1	Faculty has well planned sessions	94	88	85	94		
2	Faculty is a good motivator	91	82	85	91		
3	Modern teaching aids, power pointpresentations, webresources, etc. are used by the faculty	94	82	85	94		
4	Is patient in handling questions	94	85	85	94		
5	Adjusts pace of class to the students' level of understanding	91	79	85	94		
6	Faculty effectively directs and stimulates discussion	91	82	79	91		
7	Faculty keeps a good balance between theory andapplication	94	85	82	91		
8	Faculty shows availability beyond normal classes	85	82	82	91		
9	Faculty shares latest information related to the course	91	91	82	91		
10	Sensible assignments are given by the faculty	91	79	76	94		
11	Faculty is regular and punctual in class	91	79	76	94		
12	Faculty has a good class control	94	88	85	97		
13	Faculty completes Curriculum on time	97	82	88	97		
14	Faculty focuses on Course and Program Outcomes	94	88	85	94		

HRM Specialization

Total enrolled Students: 16

Feedback collected from Students: 13

Sr No	Parameters	Subject Codes – Ratings i Percentages (%)			
		205	206	217	219
1	Faculty has well planned sessions	85	91	91	91
2	Faculty is a good motivator	91	91	85	85
3	Modern teaching aids, power point presentations, webresources, etc. are used by the faculty	91	91	85	77
4	Is patient in handling questions	85	85	85	85
5	Adjusts pace of class to the students' level of understanding	85	85	85	85
6	Faculty effectively directs and stimulates discussion	85	100	85	85
7	Faculty keeps a good balance between theory andapplication	85	91	85	85
8	Faculty shows availability beyond normal classes	77	91	85	85
9	Faculty shares latest information related to the course	77	85	85	85
10	Sensible assignments are given by the faculty	77	91	77	85
11	Faculty is regular and punctual in class	77	91	77	85
12	Faculty has a good class control	85	100	85	85
13	Faculty completes Curriculum on time	85	91	85	100
14	Faculty focuses on Course and Program Outcomes	77	85	91	85

Marketing Specialization

Total enrolled Students: 14

Feedback collected from Students: 14

Sr No	Parameters	Subject Codes – Ratings in Percentages (%)			
		205	206	219	221
1	Faculty has well planned sessions	92	92	92	92
2	Faculty is a good motivator	92	92	92	92
3	Modern teaching aids, power pointpresentations, webresources,				
	etc. are used by the faculty	79	85	85	92
4	Is patient in handling questions	85	92	92	92
5	Adjusts pace of class to the students' level of understanding	85	92	92	92
6	Faculty effectively directs and stimulates discussion	85	92	92	92
7	Faculty keeps a good balance between theory andapplication	85	92	92	92
8	Faculty shows availability beyond normal classes	85	92	92	92
9	Faculty shares latest information related to the course	85	92	92	92
10	Sensible assignments are given by the faculty	85	92	92	92
11	Faculty is regular and punctual in class	85	92	92	92
12	Faculty has a good class control	85	92	92	92
13	Faculty completes Curriculum on time	71	85	85	85
14	Faculty focuses on Course and Program Outcomes	85	92	92	92

Analysis:

MBA I Students' feedback for all the faculty members on the mentioned parameters was observed to be above 70%, which showed that the faculty members are effectively performing their roles and responsibilities as facilitators, motivators, and mentors.

Analysis of Students' Feedback – EVEN Semesters 2b) Analysis – MBA I - Sem II – Students' Feedback on Curriculum

(-	b		
Common	Marketing Specialization	Finance Specialization	Human Resource Specialization
201 GC- Marketing	205 MKT Marketing Research	205 –FIN- Financial	205 HR Competency Based Human Resource
Management	Research	Markets and Banking Operations	Management
202 GC Financial	206 MKT Consumer	206-FIN-Personal	206 HR Employee
Management	Behavior	Financial Planning	Relations & Labor Legislation
203 GC-Human	219 MKT SE-IL-MKT-	219 FIN-SE-IL Direct	217 HR-SE-IL-Labor
Resources Management	03 Personal Selling Lab	taxation	welfare
204 GC- Operations	221 MKT SE-IL-MKT-	223 FIN-SE-IL-	219 HR-SE-IL-
&Supply Chain	05 Marketing of Financial	Fundamentals of Life	Learning and
Management	Services -I	Insurance-Products & Underwriting	Development
207-GC-UL-			
Contemporary			
Frameworks in Management			
208-GC-UL-			
Geopolitics & World			
Economic Systems			
211-GC-UL-			
Business, Government			
& Society			
215 –GE-IL-			
Entrepreneurship lab 291- Human Rights - II			
292 -Introduction to			
Cyber Security -II			

Total enrolled Students: 66

Number of students who participated in the feedback: 61

The percentages given below are totals of strongly agree and agree and strongly disagree and disagree (5 & 4 strongly agree and 1 &2 strongly disagree and disagree. Neither Agree nor Disagree ratings are divided equally into strongly agree and strongly disagree)

Sr. No.	Parameters	Strongly Agree /Agree (In %)	Strongly disagree /Disagree (In %)
1	Adequately covered contemporary topics/ global	96	4
1	issues/emerging global and national trends	96	4
2	Prepares you for the job market	94	6
3	Enhanced Knowledge of functional areas of	96	4
3	management	90	4
4	Helped in skill building and Decision making,	0.5	_
4	Communication, Team building etc.	95	3
5	Helps in developing application- oriented thinking	96	4
6	Sensitized you to ethical values and Professional values	96	4

Analysis of Students' Feedback – EVEN Semesters 2c) Analysis – MBA II - Sem IV – Students' Feedback on Effectiveness of Faculty

Total Students Enrolled: 47

Feedback collected from Students: 44

Common Subjects

The percentages given below represent totals of Excellent and Very Good ratings (5 and 4 ratings) only.

Sr	Parameters	Subject Codes - Ratings			_
No		Percentages (%))
		401	402	407	408
1	Faculty has well planned sessions	75	80	80	68
2	Faculty is a good motivator	80	82	84	68
3	Modern teaching aids, power point presentations, webresources,				
	etc. are used by the faculty	82	84	80	68
4	Is patient in handling questions	80	82	82	68
5	Adjusts pace of class to the students' level of understanding	75	84	82	73
6	Faculty effectively directs and stimulates discussion	80	84	82	75
7	Faculty keeps a good balance between theory andapplication	80	84	82	70
8	Faculty shows availability beyond normal classes	80	82	84	75
9	Faculty shares latest information related to the course	80	82	84	75
10	Sensible assignments are given by the faculty	77	84	82	68
11	Faculty is regular and punctual in class	77	84	82	68
12	Faculty has a good class control	80	84	86	77
13	Faculty completes Curriculum on time	82	84	86	73
14	Faculty focuses on Course and Program Outcomes	84	86	84	80

Finance specialization

Total enrolled Students: 24

Feedback collected from Students: 21

The percentages given below represent totals of Excellent and Good ratings (5 and 4 ratings) only.

Sr No	Parameters	Subject Codes – Ratings Percentages (%)			-
		403	404	409	412
1	Faculty has well planned sessions	95	71	90	95
2	Faculty is a good motivator	95	71	95	90
3	Modern teaching aids, power point presentations, webresources, etc. are used by the faculty	95	67	90	90
4	Is patient in handling questions	90	71	81	90
5	Adjusts pace of class to the students' level of understanding	90	62		
				81	90
6	Faculty effectively directs and stimulates discussion	85	62	90	85
7	Faculty keeps a good balance between theory and application	85	62		
				85	85
8	Faculty shows availability beyond normal classes	85	67	81	81
9	Faculty shares latest information related to the course	81	67	76	85
10	Sensible assignments are given by the faculty	90	62	85	76
11	Faculty is regular and punctual in class	90	62	85	76
12	Faculty has a good class control	81	67	81	81
13	Faculty completes Curriculum on time	90	62	90	85
14	Faculty focuses on Course and Program Outcomes	81	71	76	76

HR specialization

Total enrolled Students: 10

Feedback collected from Students: 9

The percentages given below represent totals of Excellent and Good ratings (5 and 4 ratings) only.

Sr No	Parameters	Subject Codes – Ratings i Percentages (%)		_	
		403	404	412	415
1	Faculty has well planned sessions	67	67	67	67
2	Faculty is a good motivator	56	56	56	56
3	Modern teaching aids, power point presentations, webresources, etc. are used by the faculty	56	56	56	67
4	Is patient in handling questions	67	67	67	78
5	Adjusts pace of class to the students' level of understanding	67	67	67	78
6	Faculty effectively directs and stimulates discussion	56	56	56	78
7	Faculty keeps a good balance between theory andapplication	67	67	67	78
8	Faculty shows availability beyond normal classes	78	78	78	78
9	Faculty shares latest information related to the course	78	78	78	78
10	Sensible assignments are given by the faculty	78	78	78	89
11	Faculty is regular and punctual in class	78	78	78	89
12	Faculty has a good class control	67	67	67	78
13	Faculty completes Curriculum on time	78	78	78	78
14	Faculty focuses on Course and Program Outcomes	78	78	78	78

Marketing specialization

Total enrolled Students: 9

Feedback collected from Students: 9

The percentages given below represent totals of Excellent and Good ratings (5 and 4 ratings) only. Average, poor ratings are not shown here.

Sr No	Parameters	Subject Codes – Ratings i Percentages (%)			- 1
110		403	404	409	414
1	Faculty has well planned sessions	100	100	100	100
2	Faculty is a good motivator	89	89	89	89
3	Modern teaching aids, power point presentations, webresources, etc. are used by the faculty	100	100	100	100
4	Is patient in handling questions	100	89	100	89
5	Adjusts pace of class to the students' level of understanding	100	100	100	100
6	Faculty effectively directs and stimulates discussion	100	100	100	100
7	Faculty keeps a good balance between theory andapplication	100	100	100	100
8	Faculty shows availability beyond normal classes	100	100	100	100
9	Faculty shares latest information related to the course	100	100	100	100
10	Sensible assignments are given by the faculty	100	100	100	100
11	Faculty is regular and punctual in class	100	100	100	100
12	Faculty has a good class control	100	100	100	100
13	Faculty completes Curriculum on time	100	100	100	100
14	Faculty focuses on Course and Program Outcomes	100	100	100	100

Analysis:

MBA-II students also gave good ratings (above 70%) to majority of the faculty members. The rating of a few faculty members were observed to be below 70%.

Analysis of Students' Feedback – EVEN Semesters 2d) Analysis – MBA II - Sem IV – Students' Feedback on Curriculum

Number of students enrolled: 47

Number of students participated in the feedback: 43

	SEMESTER IV							
Finance Specialization	Human Resource Specialization							
MKT- 403 FIN SC-FIN- Financial Laws	403 HR SC-HRM- Organizational Diagnosis & Development							
	404 HR SC-HRM- Current Trends &Casesin Human Resource Management							
	412 HRM SE-IL- HRM- Best Practices in HRM							
merging FIN- Strategic	415 HRM SE-IL- HRM-E-HRM							
	Specialization MKT- 403 FIN SC-FIN- Financial Laws MKT- 404 FIN SC-FIN- Current Trends & Cases in Finance L-MKT- tionship L-MKT- tionship L-MKT- tionship L-MKT- tionship 412 FIN SE-IL- FIN- Strategic Cost							

The percentages given below are totals of strongly agree and agree and strongly disagree and disagree (5 & 4strongly agree and agree and 1 &2 strongly disagree and disagree).

		Strongly Agree/ Agree (In %)	Strongly Disagree/ Disagree (In %)
1	Adequately covered contemporary topics/ global issues/emerging global and nationaltrends	81	19
2	Prepares you for the job market	77	23
3	Enhanced Knowledge of functional areasof management	84	16
4	Helped in skill building "Decision making, Communication, Team building etc.	8	19
5	Helps in developing application -orientedthinking	80	20
6	Sensitized you to ethical values and Professional values	81	19

Analysis:

Students feedback on Curriculum is taken to understand if the students feel that it adequately covers the contemporary, global and national trends. At the same time, it is necessary that the Curriculum prepares students to face the nitty-gritties of the corporate world and be employment ready.

The analysis of MBA I and MBA II feedback showed that the ratings was above 90% indicating that the Curriculum adequately covers contemporary, global, and national trends.

Analysis of Teachers' Feedback 3a) Analysis – ODD Semester – Teachers' Feedback on Curriculum

Number of Teachers: 6

Feedback of the teachers on the Curriculum is collected for semester I. The percentages given below are totals of strongly agree and agree and strongly disagree and disagree (5 & 4 strongly agree and agree and 1 &2 strongly disagree. Neither agree nor disagree figures are divided into strongly agree and strongly disagree)

Feb	ruary 2021 to May 2021	Semester I		
Sr No	Stateme nts	Strongly agree/ Agree (%)	Strongly disagree/ Disagree (%)	
1	Adequately covers contemporary topics/ global issues/emergingglobal and national trends	92	8	
2	Enhances Knowledge of functional areas of management	75	25	
3	Helps in skill building – decision making, communication, team Building etc.	75	25	
4	Sensitizes students to ethical and professional values	92	8	
5	Develops application- oriented thinking	83	17	
6	Relevant POs and COs	70	30	

Analysis:

Teachers feedback on Curriculum showed more than 80% rating on most of the mentioned parameters. This showed that teachers are satisfied that the Curriculum adequately covers the contemporary, global, and national trends. At the same time, it is necessary that the Curriculum prepares students to be employment ready.

Number of Teachers: 05 Feedback of the teachers on the Curriculum is collected for semester III.

		Semes	ster III
Sr. No.	Statements	Strongly Agree / Agree (%)	Strongly disagree/ Disagree (%)
	Adequately covers contemporary topics /global		
1	issues/emerging global and national trends	90	10
2	Enhances Knowledge of functional areas of management	100	0
3	Helps in skill building - decision making, communication, team building etc.	80	20
4	Sensitizes students to ethical and professional values	70	30
5	Develops application- oriented thinking	70	30
6	POs and COs are relevant to Curriculum of 2019	100	0

Analysis:

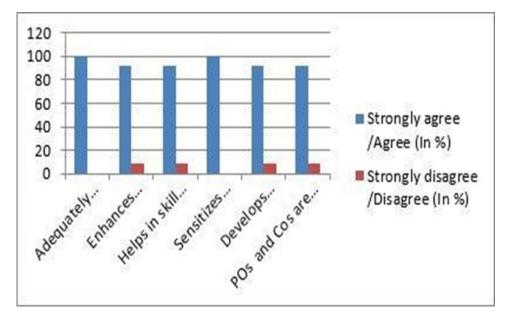
Teachers feedback on Curriculum showed more than 80% rating on all mentioned parameters except sensitizing students to values and ethics and developing critical thinking. The curriculum designed by SPPU thus measures well on quality parameters.

Analysis of Teachers' Feedback 3b) Analysis – EVEN Semester – Teachers' Feedback on Curriculum

Number of Teachers participated in feedback: 06

Feedback of the teachers on the Curriculum is collected for semester II. The percentages given below are totals of strongly agree and agree and strongly disagree and disagree (5 & 4 strongly agree and agree and 1 &2 strongly disagree. Neither Agree nor Disagree ratings are divided equally into strongly agree and strongly disagree).

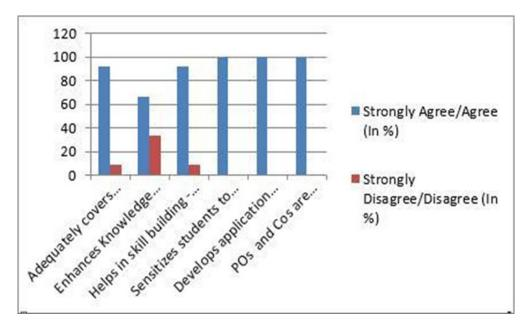
Sr. No.	Statements	Strongly agree /Agree(In %)	Strongly disagree /Disagree (In %)
1	Adequately covers contemporary topics/ global issues/emerging global and national trends	100	0
2	Enhances Knowledge of functional areas of management	92	8
3	Helps in skill building - decision making, communication, team building etc	92	8
4	Sensitizes students to ethical and professional values	100	0
5	Develops application - oriented thinking	92	8
6	POs and COs are relevant to Curriculum of 2019	92	8



Number of teachers participated in feedback: 06

Feedback of the teachers on the Curriculum is collected for semester IV. The percentages given below are totals of strongly agree and agree and strongly disagree and disagree (5 & 4 strongly agree and agree and 1 &2 strongly disagree).

Sr. No.	Statements	Strongly Agree/ Agree (In %)	Strongly Disagree/ Disagree (In %)
1	Adequately covers contemporary topics/ global issues/emerging global and national trends	92	8
2	Enhances Knowledge of functional areas Of Management	67	33
3	Helps in skill building - decision making, communication, team building etc.	92	8
4	Sensitizes students to ethical and professional values	100	0
5	Develops application -oriented thinking	100	0
6	POs and COs are relevant to Curriculum of 2019	100	0



Analysis:

Teachers' feedback about the Curriculum put forth their satisfaction about the Curriculum covering the contemporary, global, and national trends.

4) Analysis of Alumni Feedback

Opinion about Curriculum of MBA

Total No. of Alumni Feedback: 49

Alumni feedback is collected once a year. The percentages given below are totals of strongly agree and agree and strongly disagree and disagree (5 & 4 strongly agree and agree and 1 & 2 strongly disagree and disagree).

Sr. No.	Statements	Strongly Agree/ Agree (In %)	Strongly Disagree/ Disagree (In %)
	Adequately covered contemporary topics/ global		
1	issues/emerging global and national trends	94	6
2	Enhanced Knowledge of functional areas of management	91	8
3	Helped in skill building - Decision making, Communication, Teambuilding etc.	94	6
4	Sensitized you to ethical values and Professional values	94	6
5	Developed application – oriented thinking	92	7
6	Made you employable	90	10

Opinion about Quality of Education at SVIMS:

Percentages given below are totals of Excellent, V. Good, Good (5, 4, 3 Excellent, V. Good, Good and Fair 2 and, Poor is1)

Sr No	Statements	Total - Excellent, V. Good & Good	Fair	Poor
1	Value Education	88	10	2
2	Mentoring/Career guidance	84	14	2
3	Infrastructure	88	12	0
4	Certificate/Professional Courses Offered	84	10	6
5	Co-curricular activities	90	8	2
6	Industry Interactions	84	12	4
7	Quality of Teaching	88	10	2

Analysis:

Alumni students are satisfied with the Curriculum of MBA as well as quality of teaching and learning process at SVIMS.

Alumni are also satisfied on the value education, mentoring/ career guidance, activities conducted, and opportunities provided to interact with industry stalwarts at the Institute.

5) Analysis of Employers' Feedback

Total No. of Employers: 12

The percentages given below are for the ratings of Satisfactory, Good and Excellent. (3,4 and 5 respectively)

No student has got a rating below satisfactory.

ŀ	ı
	ъ

	g	Pero	Percentage (In %)					
Sr. No.	Statements	Satisfactory (3)	Good (2)	Excellent (1)	Total			
1	Accepts responsibility	17	17	67	100			
2	Accepts criticism	0	33	67	100			
3	Demonstrates Organisational skills	0	17	83	100			
4	Uses technical knowledge and expertise	17	0	83	100			
5	Shows good judgement	17	0	83	100			
6	Demonstrates creativity/originality	17	17	67	100			
7	Analyses problem effectively	17	0	83	100			
8	Self-reliant	0	17	83	100			
9	Communicates well	17	17	67	100			
10	Has professional attitude	17	0	83	100			
11	Professional appearance	0	0	100	100			
12	Is punctual	17	0	83	100			
13	Uses time effectively	17	0	83	100			
14	Dependable	0	0	100	100			
15	Co-operates with co-workers & Supervisors	17	0	83	100			
16	Shows interest in work	17	0	83	100			
17	Learns Quickly	0	0	100	100			
18	Takes initiative	0	0	100	100			
19	Produces high quality work	0	0	100	100			
20	Overall performance	0	0	100	100			
21	Consideration for placement offer	0	0	100	100			

Analysis:

The overall feedback given by the employers is more than 80 % in most of the parameters stated, which reflects that they are satisfied to have students from the Institute on board. The employers found that the students were well groomed, trustworthy and took keen interest in their work. The overall performance of the interns was rated par excellence.

6) Analysis of Parents' Feedback

Total No: 43

Has the education at SVIMS helped your ward in:

Sr. No.	Particulars	Yes(In %)	No (In %)
1	Becoming More confident	91	9
2	Improving communication skills	93	7
3	Developing a holistic/all-round personality	88	12
4	Becoming More Professional	86	14
5	Becoming more employable	86	14

Opinion about the Curriculum and SVIMS

The percentages given below are totals of Excellent, V. Good, Good (5, 4, 3 Excellent, V. Good, Good and Fair is 2, Poor is 1).

Sr.	Particulars	Percentage (In	Percentage (In %)						
No.	Particulars	Total of Excellent,V. Good, Good	Fair	Poor					
1	Curriculum offered by Savitribai Phule Pune University	81	12	7					
2	Quality of education at SVIMS	84	9	7					
3	Value education/Character building education at SVIMS	84	9	7					
4	Safety aspects	84	9	7					
5	Caring atmosphere	86	9	5					
6	Counselling and Mentoring facilities	84	7	9					
7	Certificate/Professional Courses offered at SVIMS	81	7	12					
8	Infrastructure offered	84	12	5					
9	Extra-curricular activities	84	7	9					
10	Industry interactions	81	7	12					
11	Curriculum offered by Savitribai Phule Pune University	81	12	7					

The percentages given below are totals of Excellent, V. Good, Good (5, 4, 3 Excellent, V. Good, Good and Fair, Poor is 1 and 2).

		Rating (in %)						
Sr. No.	Particulars	Total of Excellent, V. Good, Good	Fair	Poor				
1	On a scale of 5 how would you rate the Institution	93	7	0				
2.	Rate your satisfaction level for online teaching	88	9	2				

Analysis:

All parents are satisfied with the education provided at SVIMS.

All parents have given the above 81 % rating to all the parameters of curriculum, which means that they are satisfied with the SPPU Curriculum and the Curriculum delivery at the Institute.

Parents' rating of 83% regarding the online lectures showed that they were satisfied with the pedagogy.

B1) Analysis of Feedback on Infrastructure and Support System

Total Students Enrolled: 107

Total Students:88

The percentages given below represent totals on the scale of 1-5, 5 being Excellent, 1 Being Poor and 0-Not answered.

	1. Classroom														
		4	3		2	2	1		0						
	Total	%	Total	%	Total	%	Total	%	Total	%	Total				
Ambience and Cleanliness	63	71.59	17	19.32	3	3.41	3	3.41	2	2.27	88				
Audio Visual Facilities	60	68.18	19	21.59	4	4.55	3	3.41	2	2.27	88				
Ventilation	56	63.64	21	23.86	5	5.68	4	4.55	2	2.27	88				
Seating Arrangement	61	69.32	17	19.32	4	4.55	4	4.55	2	2.27	88				

2. Library														
		4	3		2		1		0					
	Total	%	Total	%	Total	%	Total	%	Total	%	Total			
Physical infrastructure of the library	57	64.77	23	26.14	3	3.41	3	3.41	2	2.27	88			
Collection of books, journals and reading materials of the Institute Library	52	59.09	26	29.55	4	4.55	4	4.55	2	2.27	88			
Support and assistance of the Library Staff	50	56.82	28	31.82	4	4.55	4	4.55	2	2.27	88			
Computer Laboratory Printing, Photocopy, and related Services	50	56.82	27	30.68	6	6.82	3	3.41	2	2.27	88			

	3. Computer Laboratory														
4 3 2 1 0															
	Total	%	Total	%	Total	%	Total	%	Total	%	Total				
Computer Laboratory	54	61.36	27	30.68	1	1.14	4	4.55	2	2.27	88				
Wi-Fi and Internet Facility	53	60.23	28	31.82	1	1.14	4	4.55	2	2.27	88				
Internet Speed	52	59.09	30	34.09	0	0.00	4	4.55	2	2.27	88				

			4.	Office	Staff									
	4	4	3	3		2		1		0				
	Total	%	Total	%	Total	%	Total	%	Total	%	Total			
Competence	54	61.36	26	29.55	3	3.41	3	3.41	2	2.27	88			
Courtesy	53	60.23	27	30.68	2	2.27	4	4.55	2	2.27	88			
5. Canteen Facilities														
	4	4	3		2	2	1	l	()				
	Total	%	Total	%	Total	%	Total	%	Total	%	Total			
Food quality	42	47.73	26	29.55	6	6.82	6	6.82	8	9.09	88			
Ambience	46	52.27	23	26.14	7	7.95	5	5.68	7	7.95	88			
Hygiene	48	54.55	22	25.00	6	6.82	5	5.68	7	7.95	88			
			(6. Othe	ers									
	4	4	3		2		1		0					
	Total	%	Total	%	Total	%	Total	%	Total	%	Total			
Drinking Water facility	60	68.18	18	20.45	4	4.55	3	3.41	3	3.41	88			
Washroom Cleanliness and maintenance	55	62.50	26	29.55	2	2.27	3	3.41	2	2.27	88			
Greenery in the campus	61	69.32	19	21.59	2	2.27	4	4.55	2	2.27	88			
Cleanliness and maintenance of premises	62	70.45	17	19.32	4	4.55	3	3.41	2	2.27	88			

Analysis:

In case of infrastructure and support services feedback on a scale of 1-5, 5 being Excellent,1 Being Poor the total of five, four and three shows that:

- More than 93% of students express satisfaction with the ambience and cleanliness, audio-visual facilities, ventilation, and seating arrangements in classrooms.
- More than, 94% of students indicate satisfaction with the physical infrastructure of the library, the collection of books and journals available, and the performance of the library staff.
- More than, 93% of students express satisfaction with the computer laboratory, Wi-Fi availability, internet facilities, and internet speed.
- More than, 84% of students express satisfaction with the services offered by the office staff.
- More than, 93% of respondents express satisfaction with the drinking water facility, cleanliness and maintenance of washrooms, the presence of greenery on the campus, and the overall cleanliness and maintenance of the premises.

Thus, students seem to be satisfied with infrastructure and support services.

B2) Analysis of Feedback on Value Education (Sanctuary)

Total Students Enrolled: 107

Total Students: 89

At the institute, a daily sanctuary lasting for 30 minutes is held. The purpose of this sanctuary is to provide value-based education and establish a connection with a higher power through activities such as reciting prayers, meditation, sharing positive thoughts, and reflecting on the deeds performed by everyone.

The sessions conducted in Sanctuary aim to provide valuable lessons and guidance to students, fostering the development of important values such as hope, faith, courage, honesty, patience, willingness, humility, self-discipline, and service that can contribute to an improved quality of life.

I. How much credit do you give to SANCTUARY for:

	Neglig	egligible Somewhat		Large Entire			e Excellent			Not Answered		TOTAL	
	Total	%	Total	%	Total	%	Total	%	Total	%	Total	%	Total
Building your character/values	8	8.99	7	7.87	15	16.85	8	8.99	51	57.30	0	0.00	89
You are becoming a sensitive and good human being	8	8.99	7	7.87	16	17.98	11	12.36	47	52.81	0	0.00	89
Your overall development as a human being	9	10.11	6	6.74	16	17.98	8	8.99	50	56.18	0	0.00	89

	Negligible		Somewhat		Largely		Huge		Not Answered		TOTAL
	Total	%	Total	%	Total	%	Total	%	Total	%	Total
Has sanctuary contributed to enhancing your spiritual quotient?	7	7.87	12	13.48	27	30.34	43	48.31	0	0.00	89
Did Sanctuary help to promote ideas/values of unity, integrity, peace and love?	7	7.87	9	10.11	31	34.83	42	47.19	0	0.00	89
Has Sanctuary made you sensitive about contributing to the society?	6	6.74	10	11.24	29	32.58	44	49.44	0	0.00	89
How much has the mentoring by faculty helped you to deal with your career?	5	5.62	12	13.48	30	33.71	42	47.19	0	0.00	89

Rate Sanctuary's role in contributing to:														
	Negligible		Somewhat		Largely		Huge		Not Answered		TOTAL			
	Total	%	Total	%	Total	%	Total	%	Total	%	Total			
Your becoming a socially skilled woman	8	8.99	14	15.73	30	33.71	37	41.57	0	0.00	89			
Your developing into a confident personality	9	10.11	13	14.61	31	34.83	36	40.45	0	0.00	89			
Your ability to deal with issues of life in general	8	8.99	13	14.61	39	43.82	29	32.58	0	0.00	89			
Your willingness to strive for excellence	10	11.24	12	13.48	32	35.96	35	39.33	0	0.00	89			

Rate Sanctuary's role	Rate Sanctuary's role in the following aspects														
	Negligible		Somewhat		Largely		Huge		Not Answered		TOTAL				
	Total	%	Total	%	Total	%	Total	%	Total	%	Total				
I can take my own decisions	6	6.74	11	12.36	38	42.70	34	38.20	0	0.00	89				
I can confidently talk to people at higher level at home, and outside	6	6.74	18	20.22	34	38.20	31	34.83	0	0.00	89				
I can be assertive when I want to	5	5.62	14	15.73	34	38.20	36	40.45	0	0.00	89				

Has Sanctuary contrib	Has Sanctuary contributed to you on the following parameters?														
	Negligible		Somewhat		Largely		Huge		Not Answered		TOTAL				
	Total	%	Total	%	Total	%	Total	%	Total	%	Total				
Inculcating a positive attitude to life and work	7	7.87	8	8.99	23	25.84	51	57.30	0	0.00	89				
Your being a principled and ethical employee	6	6.74	10	11.24	25	28.09	48	53.93	0	0.00	89				
For developing qualities of discipline, dedication and commitment to work	6	6.74	9	10.11	23	25.84	51	57.30	0	0.00	89				
Your ability to deal with complex & Difficult Issues in the work place	6	6.74	11	12.36	24	26.97	48	53.93	0	0.00	89				

Analysis

In case of Sanctuary feedback, the percentages given below represent totals of Excellent, Entire and Large

- 1) On average 83% of students believe that Sanctuary helps in building character/values, overall development and becoming a good human being.
- 2) on average above 80% of students think that Sanctuary helps enhance spiritual quotient, and promote values of unity, integrity, peace and love.
- 3) on average above 75% of students believe that sanctuary helps develop a confident personality, enhancing the ability to deal with issues of life in general and striving for excellence.
- 4) on average above 77% of students think that Sanctuary helps build a positive attitude, developing qualities of discipline, dedication and commitment to work.

Thus, students appear to be satisfied with the Sanctuary sessions.